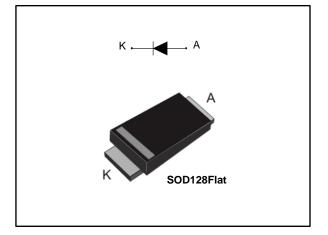


STPS360-Y

Automotive power Schottky rectifier

Datasheet - production data



Description

This high voltage Schottky barrier rectifier device is packaged in SOD128Flat and designed for high frequency miniature switched mode power supplies and on board DC to DC converters for automotive applications.

Symbol	Value
lf(AV)	3 A
Vrrm	60 V
T _j (max.)	175 °C
V _F (typ.)	0.49 V

Features

- Negligible switching losses
- High junction temperature capability
- Low leakage current
- Good trade-off between leakage current and forward voltage drop
- Avalanche specification
- ECOPACK[®] compliant component
- AEC-Q101
- PPAP capable
- V_{RRM} guaranteed from -40 to +175 °C

This is information on a product in full production.

1 Characteristics

Table 2: Absolute ratings (limiting values at 25 °C, unless otherwise specified)

Symbol	F	Value	Unit	
Vrrm	Repetitive peak reverse voltage ($T_j = -40 \text{ °C to } +175 \text{ °C}$)		60	V
IF(AV)	Average forward current	T_L = 140 °C, δ = 0.5, square pulse	3	А
IFSM	Surge non repetitive forward current	t _p = 10 ms sinusoidal	65	А
Parm	Repetitive peak avalanche power $t_p = 10 \ \mu s, \ T_j = 125 \ ^\circ C$		140	W
T _{stg}	Storage temperature range		-65 to +175	°C
Tj	Operating junction temperature range ⁽¹⁾		-40 to +175	°C

Notes:

 $^{(1)}(dP_{tot}/dT_j) < (1/R_{th(j-a)})$ condition to avoid thermal runaway for a diode on its own heatsink.

Table 3: Thermal parameters				
Symbol	Parameter Max. value Unit			
R _{th(j-l)}	Junction to lead	16	°C/W	

Symbol	Parameter	Test conditions		Min.	Тур.	Max.	Unit
I _R ⁽¹⁾	Reverse leakage current	Tj = 25 °C	V _R = 60 V	-		150	μA
		T _j = 125 °C		-	20	30	mA
	Forward voltage drop	T _j = 25 °C	I _F = 3 A	-		0.61	v
VF ⁽²⁾		T _j = 125 °C		-	0.49	0.58	
		T _j = 25 °C	I _F = 6 A	-		0.80	
		T _j = 125 °C		-	0.62	0.72	

Table 4: Static electrical characteristics

Notes:

$$\label{eq:powerset} \begin{split} & \mbox{$^{(1)}$Pulse test: $t_p=5$ ms, $\delta<2\%$} \\ & \mbox{$^{(2)}$Pulse test: $t_p=380$ µs, $\delta<2\%$} \end{split}$$

To evaluate the conduction losses, use the following equation:

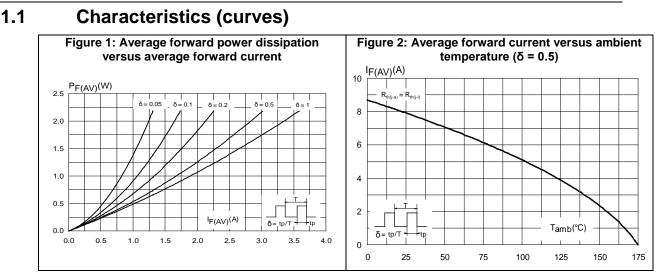
 $P = 0.44 \text{ x } I_{F(AV)} + 0.047 \text{ x } I_{F^{2}(RMS)}$

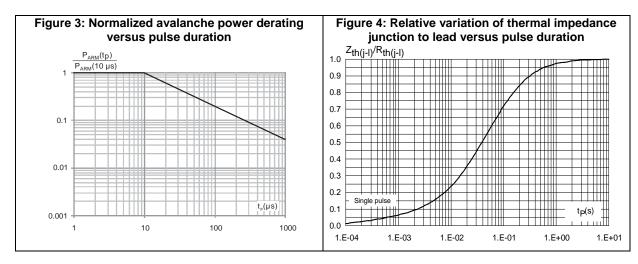


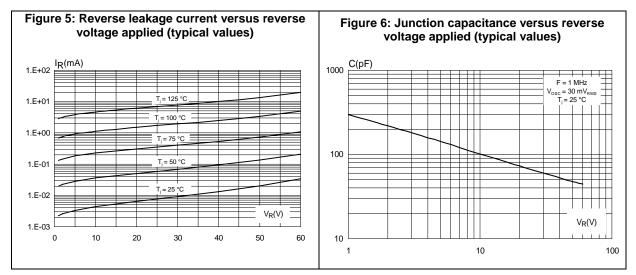
STPS360-Y

51

Characteristics





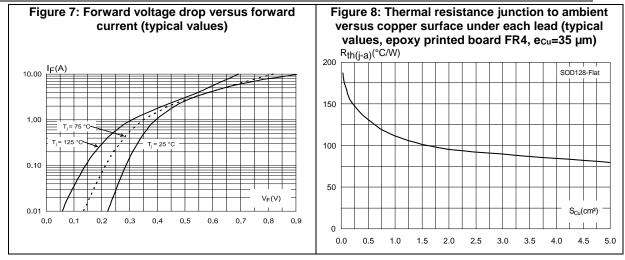


DocID029422 Rev 1

3/8

Characteristics

STPS360-Y





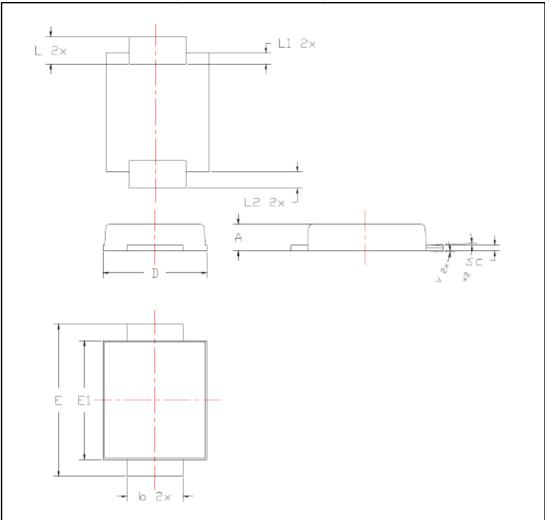
DocID029422 Rev 1

2 Package information

In order to meet environmental requirements, ST offers these devices in different grades of ECOPACK[®] packages, depending on their level of environmental compliance. ECOPACK[®] specifications, grade definitions and product status are available at: *www.st.com*. ECOPACK[®] is an ST trademark.

- Epoxy meets UL94, V0
- Lead-free package

2.1 SOD128Flat package information







Package information

STPS360-Y

	Table 5: SOD128Flat package mechanical data					
	Dimensions					
Ref.	Millimeters		Inches			
	Min.	Max.	Min.	Max.		
А	0.93	1.03	0.037	0.041		
b	1.69	1.81	0.067	0.071		
С	0.10	0.22	0.004	0.009		
D	2.30	2.50	0.091	0.098		
E	4.60	4.80	0.181	0.189		
E1	3.70	3.90	0.146	0.154		
L	0.55	0.85	0.026	0.033		
L1	0.30 typ.		0.012	2 typ.		
L2	0.45 typ.		0.018 typ.			

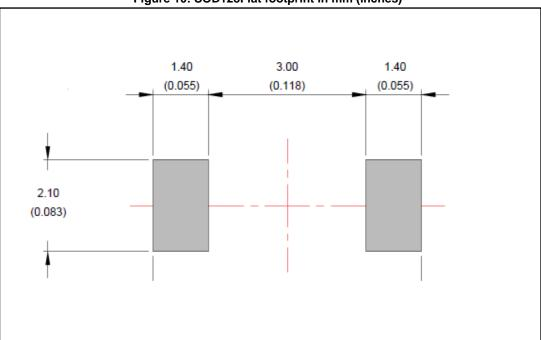


Figure 10: SOD128Flat footprint in mm (inches)



3 Ordering information

Table 6: Ordering information					
Order code Marking Package Weight Base qty. Delivery mode					
STPS360AFY	360FY	SOD128Flat	26.4 mg	3000	Tape and reel

4 Revision history

Date	Revision	Changes
07-Jun-2016	1	Initial release.



IMPORTANT NOTICE – PLEASE READ CAREFULLY

STMicroelectronics NV and its subsidiaries ("ST") reserve the right to make changes, corrections, enhancements, modifications, and improvements to ST products and/or to this document at any time without notice. Purchasers should obtain the latest relevant information on ST products before placing orders. ST products are sold pursuant to ST's terms and conditions of sale in place at the time of order acknowledgement.

Purchasers are solely responsible for the choice, selection, and use of ST products and ST assumes no liability for application assistance or the design of Purchasers' products.

No license, express or implied, to any intellectual property right is granted by ST herein.

Resale of ST products with provisions different from the information set forth herein shall void any warranty granted by ST for such product.

ST and the ST logo are trademarks of ST. All other product or service names are the property of their respective owners.

Information in this document supersedes and replaces information previously supplied in any prior versions of this document.

© 2016 STMicroelectronics - All rights reserved

