
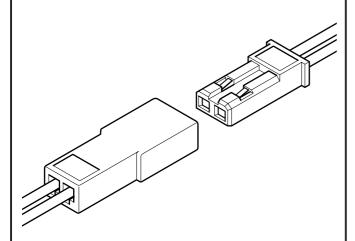


# RCY CONNECTOR

Disconnectable Crimp style Wire-to-wire connectors



The RCY connector is a compact, 2.5mm pitch wire-to-wire connector for use with a variety of circuits, from signal circuits to power supply circuits, in electrical equipment which is becoming more and more compact. The employment of a free spring contact method ensures stable contact performance, and superb working efficiency of insertion and removal.



### Features —

### • Use of a free spring contact for superb creep characteristics

The contact section features a free spring contact construction, which effectively minimizes stress (creep) caused by repeated insertion and removal at high temperatures. Connector insertion and removal is also smooth, ensuring stable connection performance.

### Compact design

The RCY connector is designed to be compact. When mated, its overall length is just 23.3mm and its thickness is 4.0mm

### Housing lock

Because a lock is provided inside the housing, external force is not applied to the lock.

### Specifications -

• Current rating: 3A AC, DC max. • Voltage rating: 250V AC, DC max. • Temperature range: -25°C to +85°C

(including temperature rise in applying

electrical current)

• Contact resistance: Initial value/ 10m  $\Omega$  max.

After environmental testing/ 20m  $\Omega$  max.

• Insulation resistance: 500M  $\Omega$  min. • Withstanding voltage: 1,500V AC/minute

• Applicable wire: AWG #28 to #22 0.08 to 0.33mm<sup>2</sup>

- \* Contact JST if Lead-Free product is required.
- \* Refer to "General Instruction and Notice when using Terminals and Connectors" at the end of this catalog.
- \* Contact JST for details.

Note: The current rating varies depending on the wire size used in each connector.

> The table below lists the current rating as a function of the wire size.

> > Current unit: A

Circuits	Wire size (AWG)				
	#22	#24	#26	#28	
2	3	2	1	0.5	

### Standards ----

Recognized E60389

Certified LR20812

# **RCY** CONNECTOR

### Contact-



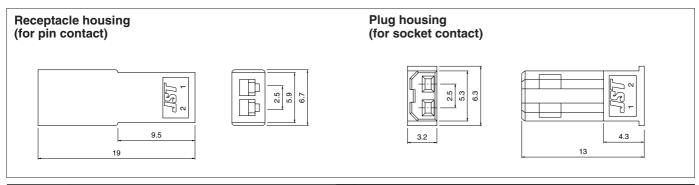
Model No.		Applicable wire		Insulation O.D.	Q´ty / reel	
Pin contact	Socket contact	mm²	AWG #	(mm)	Pin contact	Socket contact
SYM-001T-P0.6	SYF-001T-P0.6	0.08 to 0.33	28 to 22	1.2 to 1.8	8,500	7,500

#### Material and Finish

Phosphor bronze, tin-plated (reflow treatment)

RoHS compliance SYF-001T-P0.6 displays (LF)(SN) on a label. Note: Contact JST for brass products.

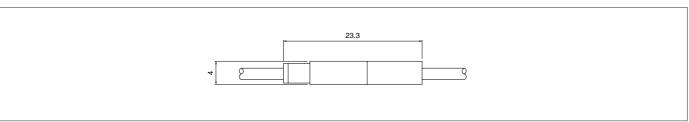
### Housing -



Circuits Receptacle housing	Model No.		Material	Q'ty / bag
	Plug housing	Malerial		
SYR-02T SYR-02TV	SYP-02T-1	PA 66, UL94V-2, red	1,000	
	SYR-02TV	SYP-02TV-1	PA 66, UL94V-0, white (natural)	1,000

RoHS compliance

### Assembly layout -



## Crimping machine, Applicator-

Contact	Crimping machine	Applicator			
Contact		Crimp applicator	Dies	Crimp applicator with dies	
SYM-001T-P0.6	AP-K2N	MKS-L	MK/SYM-001-06	APLMK SYM001-06	
		*MKS-SC	SC/SYM-001-06	APLSC SYM001-06	

Contact	Crimping machine	Applicator			
Contact		Crimp applicator	Dies	Crimp applicator with dies	
SYF-001T-P0.6	AP-K2N	MKS-L	MK/SYF-001-06	APLMK SYF001-06	
		-	-	-	